

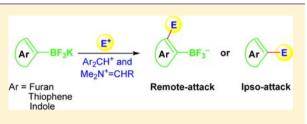
Electrophilic Aromatic Substitutions of Aryltrifluoroborates with Retention of the BF₃⁻ Group: Quantification of the Activating and Directing Effects of the Trifluoroborate Group

Guillaume Berionni, Varvara Morozova, Maximilian Heininger, Peter Mayer, Paul Knochel, and Herbert Mayr*

Department Chemie, Ludwig-Maximilians-Universität München, Butenandtstr. 5-13 (Haus F), 81377 München (Germany)

Supporting Information

ABSTRACT: Kinetics and mechanisms of transition-metal free reactions of furyl, thienyl and indolyl trifluoroborates with benzhydrylium (Ar₂CH⁺) and iminium (Me₂N⁺=CHR) ions have been investigated. In contrast to common belief, substitutions at CH positions are often faster than ipso-substitutions of the BF₃K group, because BF₃K activates the position attached to boron by a factor of 10^3-10^4 while adjacent CH positions are activated by factors of 10^5-10^6 . Several reactions that have previously been interpreted as ipso-



substitutions actually proceed via initial substitution at a vicinal or remote CH position, followed by protodeborylation. If the proton released during electrophilic substitution at a CH position is trapped by a base, the BF_3^- group can be preserved. Remote reactions of heteroaryl trifluoroborates with iminium ions provide straightforward access to novel zwitterionic ammonium or iminium trifluoroborates, which have been characterized by single-crystal X-ray analyses.

INTRODUCTION

Palladium- and rhodium-catalyzed couplings of arylborates with electrophiles belong to the most important family of CC-bond-forming reactions.¹ Transition-metal free reactions of aryl and heteroaryl-borates with electrophiles (E^+), for example, halogenations,² Michael additions,³ borono Mannich,⁴ and Friedel–Crafts reactions⁵ are also known, and most of them have been reported to proceed via substitution of the BX₃⁻ group (eq 1).

$$Ar = BX_3^- + E^+ \xrightarrow{-BX_3} Ar = (1)$$

However, several examples of such reactions have recently been found which do not regioselectively proceed at the ipsoposition.⁶ Ortho and more remote (e.g., para) electrophilic substitution reactions of arylborates have been observed,⁷ but seldom with retention of the boron group.⁸ Although organo-trifluoroborates have been gaining increasing importance in recent years because of their compatibility with a variety of reaction conditions,^{1,9} electrophilic aromatic substitution reactions of aryl and heteroaryl trifluoroborates with retention of the BF₃K substituent have to our knowledge not been reported so far.

In recent work, we have quantified the ipso-activating effect of several boron substituents and found that the trifluoroborate substituent is a strong ipso-activating group that increases the nucleophilic reactivity of the furan ring (eq 1, Ar = furan) by a factor of 10^{4} .¹⁰

We have now quantified the activating effects of the BF_3K group on vicinal and more remote positions in indoles, furans,

benzofurans and thiophenes and report that it is even possible to preserve the BF_3^- group when the proton released during an electrophilic substitution at a CH position is trapped by a Brønsted base.

We will show how these data can be used for predicting scope and limitations of uncatalyzed electrophilic aromatic substitutions of aryltrifluoroborates with a variety of electrophiles including iminium ions ($Me_2N^+=CHR$).

RESULTS AND DISCUSSION

Reactions of Benzhydrylium lons 1 with Indolyl Trifluoroborates 2a–e. NMR and X-ray analyses of the products obtained from the reactions of the *p*-dimethylamino substituted benzhydrylium tetrafluoroborate **1f**-BF₄⁻ (Table 1) with the indolyl trifluoroborates **2a** or **2b** revealed that the electrophilic attack did not occur at the ipso-position. Scheme 1 shows that the C3 substituted indole 4 was formed in high yield when **2a** or **2b** were combined with the benzhydrylium salt **1f**-BF₄⁻ in acetonitrile in the absence of base (Scheme 1, middle).

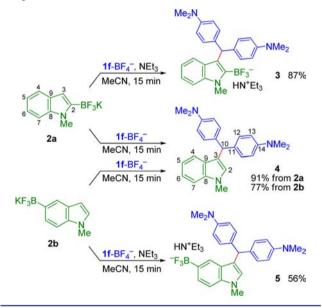
The assumption that these reactions proceed via initial attack of the benzhydrylium salt 1f-BF₄⁻ at the 3-position of the indoles 2a and 2b, followed by protodeborylation, was confirmed by the exclusive formation of the triethylammonium salts 3 and 5 (Scheme 1) when the reactions were performed in the presence of triethylamine, which scavenges the protons released during the electrophilic attack at C-3. The X-ray structure of the ammonium indol-2-yl trifluoroborate 3 depicted in Figure 1 shows an

Received: February 18, 2013 Published: March 27, 2013

Table 1. Structures, λ_{max} in CH₃CN, and Electrophilicity Parameters *E* for the Benzhydrylium Ions 1a-j (Ar₂CH⁺X⁻) Used as Reference Electrophiles in This Work^{11a-c,12}

		$\lambda_{max}/\ nm$	Е
x C + C	l,		
X = OMe, Y = Me	la	478	1.48
X = Y = OMe H	1b	500	0.00
	1c	524	-1.36
$X \approx Y \approx N(Me)CH_2CF_3$	1d	586	-3.85
$X = Y = N(CH_2CH_2)_2O$	1e	611	-5.53
$X = Y = NMe_2$	1f	605	-7.02
$X = Y = N(CH_2)_4$	1g	612	-7.69
	1h	620	-8.22
H H	1i (n = 2)	642	-9.45
	1j (n = 1)	632	-10.04

Scheme 1. Friedel–Crafts Reactions of the Benzhydrylium Salt 1f-BF₄⁻ with Potassium Indol-2-yl Trifluoroborate 2a and Indol-5-yl Trifluoroborate 2b in the Absence and Presence of NEt₃ at 20 $^{\circ}$ C



intermolecular N4–H…F3 hydrogen bond (2.488 Å) between the ammonium hydrogen and one of the fluorine atoms of the BF₃⁻ substituent, as well as an intramolecular C10–H…F1 interaction (2.272 Å, not shown in Figure 1) that may stabilize the compound.^{13,14} The triethylammonium trifluoroborate **5** was less stable than **3** and undergoes a slow retro Friedel–Crafts reaction with formation of **2b** within several days in CD₃CN.¹⁴

In the absence of base, the benzhydrylium salt $1f \cdot BF_4^-$ reacted with *N*-Boc protected indol-2-yl trifluoroborates 2c and 2d at their 3-position to yield the zwitterionic ammonium difluoroborates **6** and 7, respectively (Scheme 2), indicating that the electrophilic attack occurred exclusively in vicinal position to the BF_3^- group. Interestingly, the released proton led to cleavage of the *t*-butyl group and formation of an unprecedented 1,4,2oxazaborolidine ring as shown in the X-ray structure of 7 (Figure 2), rather than to the cleavage of the BF_3K group as in 4.^{7a,13} In the presence of NEt₃, the indoles **2c**,**d** reacted in the same way as **2a,b** and gave the ammonium trifluoroborates **8** and **9** in good yields (Scheme 2).

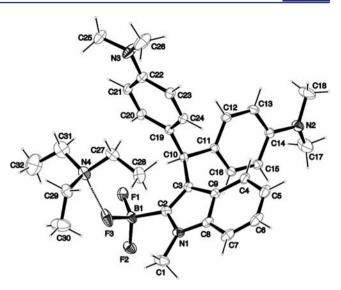
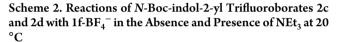
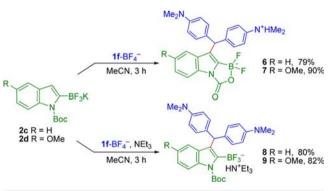


Figure 1. ORTEP drawing (50% probability ellipsoids) of 3. Selected interatomic distances (Å) and angles (deg): C2-B1 = 1.611, C2-N1 = 1.402, C2-C3 = 1.378 and $C10-H\cdots$ F1 = 131.40.¹³





As summarized in Scheme 3, the initially formed Wheland intermediate of these reactions can rapidly be deprotonated by a Brønsted base to yield the C3-substituted indol-2-yl trifluoroborates; when no base is available, the protons released from the Wheland intermediate led to a fast protodeborylation reaction if R = Me or removal of the tert-butyl group and subsequent cyclization to give an oxazaborolidine ring if R = Boc (Scheme 3, bottom).

In contrast to 2c and 2d, neither the *N*-Boc protected indol-3yl trifluoroborate 2e nor the parent *N*-tert-butoxycarbonyl indole 2f (not shown in Scheme 4) reacted with 1f-BF₄⁻ under these conditions (MeCN, 20 °C, 3 h). However, 2e reacted smoothly with the more electrophilic *p*-methoxy-substituted benzhydrylium tetrafluoroborate 1b-BF₄⁻ to yield the ipso-substitution product 10 quantitatively. The benzofuran-2-yl trifluoroborate 2g, a structural analogue of 2c, also reacted with 1b-BF₄⁻ to yield the C3-substituted product 11 and traces of the disubstituted benzofuran 12. As in the reactions of the indoles 2a-d, also in 2g the BF₃K group fails to direct benzhydrylium salts 1 to the borylated position.

Reactions of Benzhydrylium lons 1 with Furyl and Thienyl Trifluoroborates 2h-j. The potassium fur-2-yl trifluoroborate 2h reacted with 1f-BF₄⁻ in the absence of base to give a 1:7 mixture of the mono- and di-substituted products 13

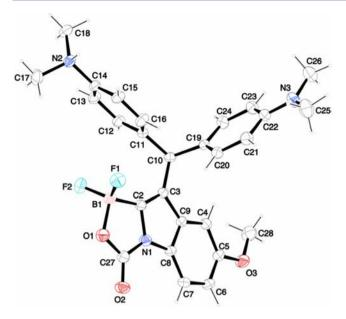
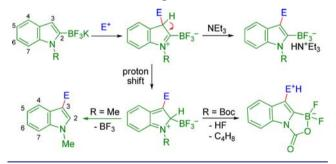


Figure 2. ORTEP drawing (50% probability ellipsoids) of the zwitterion 7. Selected interatomic distances (Å) and angles (deg) C2–B1 = 1.605, B1–O1 = 1.564, O1–C27 = 1.317, C27–N1 = 1.365, N1–C2 = 1.415, C22–N3 = 1.382, C14–N2 = 1.480 and N1–C2–B1 = 103.84, C2–B1–O1 = 99.32, B1–O1–C27 = 111.69, O1–C27–N1 = 110.52, C27–N1–C2 = 114.58.^{13,14}

Scheme 3. Mechanistic Proposal for the Reactions of Indolyl Trifluoroborates with Electrophiles E⁺

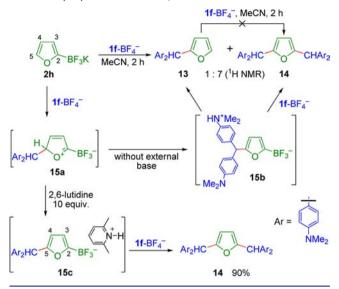


Scheme 4. Reactions of Potassium N-Boc-indol-3-yl Trifluoroborate 2e and Benzofuran-2-yl Trifluoroborate 2g with 1b-BF₄⁻ at 20 °C in MeCN



and 14, respectively (Scheme 5). Since treatment of the monoalkylated furan 13 with the benzhydrylium salt 1f-BF₄⁻ did not yield 14 under the same conditions, one can conclude that the disubstituted furan 14 is not generated via 13 as an intermediate. We, therefore, suggest that 2h is attacked at C5 by the benzhydrylium ion 1f to give the σ -adduct 15a which tautomerizes with formation of 15b. The dimethylanilinium fragment in 15b is sufficiently acidic to affect protodeborylation

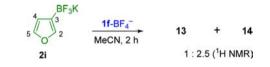
Scheme 5. Reactions of the Fur-2-yl Trifluoroborate 2h with the Benzhydrylium Salt 1f-BF₄⁻ at 20 °C in MeCN



with formation of 13. Alternatively 15b reacts with further 1f- BF_4^- to give the 1,5-disubstituted furan 14. This mechanistic proposal is supported by the observation that protodeborylation, that is, the formation of 13, is fully suppressed when the reaction is carried out in the presence of 10 equiv of 2,6-lutidine, and 14 is thus produced in 90% yield.

The formation of **13** and **14** from fur-3-yl trifluoroborate **2i** and **1f**-BF₄⁻ can be explained analogously (Scheme 6).

Scheme 6. Reactions of the Fur-3-yl Trifluoroborate 2i with the Benzhydrylium Salt 1f-BF₄⁻ at 20 °C in MeCN



Treatment of the thiophene 2j with 1 equiv of the benzhydrylium salt 1f-BF₄⁻ in acetonitrile at ambient temperature gave 59% of the 2,3-disubstituted thiophene 17 (Scheme 7). We have to assume that 17 is not generated directly, however,

Scheme 7. Reactions of the Potassium Thien-2-yl Trifluoroborate 2j with the Benzhydrylium Salt $1f-BF_4^-$ at 20 °C in CD₃CN in the Absence and Presence of 2,6-Lutidine



because it was not observable after 30 min, when **2j** and **1f**-BF₄⁻ were combined in the presence of 10 equivalents of 2,6-lutidine. Instead, the formation of the trisubstituted thiophene **16** was derived from the ¹H NMR spectrum with a singlet absorption at δ 6.80 ppm for the thiophene ring (see SI, p. S19), which was observed after 30 min.

After evaporation of the excess of 2,6-lutidine and redissolution of 16 in CD₃CN, a slow and quantitative

conversion of **16** into **17** was observed, most probably via retro Friedel–Crafts reaction followed by irreversible ipso attack of the released benzhydrylium ion **1f**-BF₄⁻ at the C2 position of **2j**.

As shown in the above examples, external bases are needed to trap the products resulting from the initial attack of electrophiles at unsubstituted positions of aryltrifluoroborates. Therefore, in earlier investigations, which have been carried out in the absence of base, remote substitution might have been elusive because the initially generated products have either undergone retro Friedel–Crafts reactions or protodeborylation yielding products which do not show the site of initial attack.^{1,3,4} A similar behavior has previously been reported for silylated and stannylated furans and thiophenes.¹⁵ A rationalization for this behavior can be derived from the following kinetic data.

Kinetic Investigations. In order to quantify the activating effect of the BF₃K substituent on different positions of a π -system, we measured the kinetics of the reactions of the benzhydrylium ions 1a-j with the heteroarenes 2a-k spectrophotometrically (UV–vis), by following the disappearance of 1 at their maximum wavelengths λ_{max} (Table 1). As discussed previously, benzhydrylium ions 1 are suitable electrophiles for comparing nucleophiles of widely differing reactivities, because variation of the substitution of 1 in *m*- and *p*-positions allows large variations in electrophilicity while keeping the steric surroundings of the reaction centers constant.^{11a-c}

By using an excess of the nucleophiles 2a-k (10-200 equivalents), pseudo first-order conditions were achieved, as indicated by the monoexponential decays of the absorbances of the benzhydrylium ions 1 (Figure 3). The monoexponential

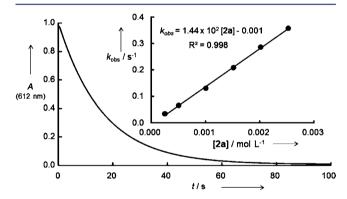


Figure 3. Exponential decay of the absorbance of cation 1g $(7.2 \times 10^{-6} \text{ M})$ during the reaction with indole 2a $(5.04 \times 10^{-4} \text{ M})$ in CH₃CN at 20 °C in the presence of 1.0 equiv of 2,6-lutidine $(k_{obs} = 6.43 \times 10^{-2} \text{ s}^{-1})$. (Inset) Determination of the second-order rate constant k_2 from the dependence of k_{obs} on the concentration of 2a $(k_2 = 1.44 \times 10^2 \text{ M}^{-1} \text{ s}^{-1})$.

decays showed that the protons or BF₃ released during the kinetics did not have an effect on the kinetics. In all cases, the benzhydrylium ions 1 were consumed completely, and plots of k_{obs} (s⁻¹) against the concentrations of the heteroarenes 2 were linear with negligible intercepts, as exemplified in the insert of Figure 3 for the reaction of the indole 2a with 1g and shown in the SI for all other reactions.

The slopes of these plots gave the second-order rate constants k_2 listed in Table 2. As the addition of a large excess of 2,6-lutidine has no or only a minor effect on the second-order rate constants k_2 reported in Table 2 (examined for **2a**, **2c**, **2h**, **2i**, and **2j**) and as the change of the counteranions of the benzhydrylium ions **1** only slightly affected the k_2 values (examined for **2i** and

Table 2. Second-order Rate Constants k_2 for the Reactions of the Benzhydrylium Salts 1a-j (Ar₂CH⁺X⁻, Concentration \approx 10⁻⁵ M) with the Heteroarenes 2a-k (Concentration Range: 10⁻⁴-10⁻³ M) in CH₃CN at 20 °C and the Resulting Reactivity Parameters N and s_N of 2a-k (Arrows Indicate the Site of Attack of Ar₂CH⁺X⁻)

π -nucleophiles 2	Ar ₂ CH ⁺ X [−]	k ₂ / M ⁻¹ s ⁻¹	N, s _N ^a
2a Me BF ₃ K	1f-BF ₄ ⁻ 1g-BF ₄ ⁻	$9.23 \times 10^{2} \text{ b} \\ 1.02 \times 10^{2} \\ 1.44 \times 10^{2} \text{ b} \\ 1.65 \times 10^{2} \text{ c} \\ \end{cases}$	9.55, 1.16
	1h-BF4-	1.35×10^{1} 2.92 × 10 ^{1 b}	
	1i-BF ₄ - 1j-BF ₄ -	1.31 2.81 × 10 ⁻¹	
2b KF3B	1e-BF ₄ - 1f-BF ₄ - 1g-BF ₄ - 1h-BF ₄ -	3.47×10^{3} 7.46 × 10 ¹ 1.74 × 10 ¹ 3.70	8.77, 1.09
2c	1c-PF ₆ ⁻ 1d-BF ₄ ⁻ 1e-BF ₄ ⁻	5.56 × 10 ⁴ 1.40 × 10 ² 2.09 × 10 ² b 8.24	6.46, 0.96
		$1.08 \times 10^{1 \text{ b}}$	
2d MeO	1 d -BF ₄ ⁻ 1e-BF ₄ ⁻	6.86×10^{3} 4.18 × 10 ¹ 6.82 × 10 ^{1 d}	7.10, 1.18
2е ^{ВБ} ₃ К	$1f-BF_4^-$	1.25	
Boc	1c-PF ₆ ⁻ 1d-BF ₄ ⁻	2.13 × 10 ³ 1.79	4.06, 0.79
2f	1a-TfO ⁻ 1b-TfO ⁻ 1c-TfO ⁻	1.09 × 10 ⁴ 1.03 × 10 ² 2.87	1.68, 1.26
^{2h} + OBF ₃ K	1 d -BF ₄ ⁻ 1e-BF ₄ ⁻	4.95 × 10 ¹ 2.32 °	5.99, 0.79
2i BF ₃ K	1d-BF ₄ - 1e-BF ₄ - 1f-BF ₄ - 1f-TfO- 1f-BPh ₄ -	5.11×10^{2} 2.19×10^{1} $5.62 \times 10^{-1} \text{ c}$ 3.13×10^{-1} 3.85×10^{-1}	6.83, 0.93
2j → S BF ₃ K	1d-BF ₄ ⁻ 1e-BF ₄ ⁻ 1f-BF ₄ ⁻	1.12 × 10 ³ 5.53 × 10 ¹ 1.56 °	7.32, 0.90
2k OMe	1b-TfO ⁻ 1c-TfO ⁻ 1c-PF ₆ ⁻	4.33×10^{3} 1.05×10^{2} 1.27×10^{2}	3.06, 1.19

^{*a*}N and s_N parameters of 2a-k derived from the linear plots of lg k_2 vs. *E* as shown in Figure 4, see the SI (p S39) for details; ^{*b*}With 1.0 equiv. of 2,6-lutidine/2a; ^{*c*}With 5.0 equiv. of 2,6-lutidine/2a; ^{*d*}With 1.0 equiv. of 18-crown-6 ether/2d. ^{*c*}No base effect was observed when performing the reaction with 1 to 10 equiv. of 2,6-lutidine/(2h-j).

2k), we conclude that the formation of the Wheland intermediates is generally rate-determining. As the presence of 18-crown-6 ether affected the rate constants of the reaction of the *N*-Boc indole 2d with 1e by less than factor of 2 (Table 2), we conclude that also the coordination of the potassium counterion to the oxygen of the *N*-Boc group, which was observed in the solid state of indole 2e, ^{13a} does not significantly influence the reactivities of the *N*-Boc protected indolyl-trifluoroborates in dilute acetonitrile solution.

In Figure 4, the k_2 values reported in Table 2 are plotted against the *E* values of the benzhydrylium ions 1 reported in Table 1 according to the linear free-energy relationship 2.¹¹

$$\lg k_2(20 \ ^{\circ}\text{C}) = \ _{S_N}(N+E) \tag{2}$$

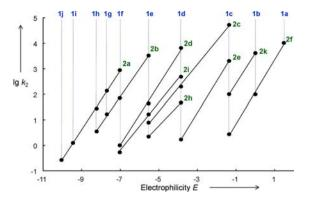
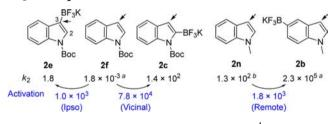


Figure 4. Plots of the logarithms of the second-order rate constants $\lg k_2$ for the reactions of nucleophiles **2a**–**k** with the benzhydrylium ions **1a**–**j** versus their electrophilicity parameters *E* (see eq 2 and Tables 1 and 2). The correlation line for **2j** is not shown for the sake of clarity (see the SI, p S39 for details).

In this correlation, k_2 is the second-order rate constant (in M⁻¹ s⁻¹), *E* (electrophilicity parameter) measures the strengths of the electrophiles, and *N* (nucleophilicity parameter) and s_N (sensitivity) are solvent-dependent nucleophile-specific reactivity parameters.¹¹

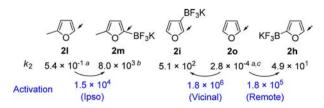
As the correlation lines for the indoles 2a-f, the furans 2h-iand the thiophenes 2j-k in Figure 4 are not strictly parallel, the relative reactivities of the nucleophiles 2a-k depend slightly on the electrophile. We, therefore, selected the cation 1d as reference electrophile for the quantitative structure-reactivity analysis in Schemes 8 and 9. The k_2 ratios 2e/2f, 2c/2f and

Scheme 8. Second-order Rate Constants k_2 (M⁻¹ s⁻¹, from Table 2) for the Reactions of Indoles with the Cation 1d (E = -3.85) and Resulting Activation of the C3 Position by the BF₃K Group



^aCalculated with eq 2 and N, s_N values from Table 2. ^bFrom ref 11d.

Scheme 9. Activation of Different Positions of Furan by the BF₃K Group Derived from the Second-order Rate Constants k_2 (M⁻¹ s⁻¹, from Table 2) for the Reactions of Furans with the Cation 1d (E = -3.85)



^{*a*}Calculated with eq 2 and the N and s_N values from ref 11b. ^{*b*}From ref 10. ^{*c*} k_2 is statistically corrected by a factor 2 for the furan **20**.

2b/2n show that BF₃K enhances the nucleophilic reactivity of the C3 position of indoles less when located in C3 (ipso) than

when located in vicinal (C2) or remote (C5) positions (Scheme 8).

The relative reactivities of the furans 2m/2l, 2i/2o and 2h/2o (Scheme 9) also show that BF₃K enhances the nucleophilic reactivity of furans much more when located in remote positions (activation >10⁵) than when located in the attacking (ipso) position (~10⁴) as in 2m.

The comparisons in Schemes 8 and 9 show that the ipsoactivation by the BF₃K substituent is smaller than its vicinal or remote activation. As the nucleophilicity N is defined as the intercept on the abscissa of lg k_2 vs E correlations (Figure 4), and the sensitivity parameters s_N can be neglected in qualitative analyses of structure-reactivity relationships, the scale depicted in Figure 5 renders a rough comparison of the reactivities of borylated and nonborylated heteroarenes.¹²

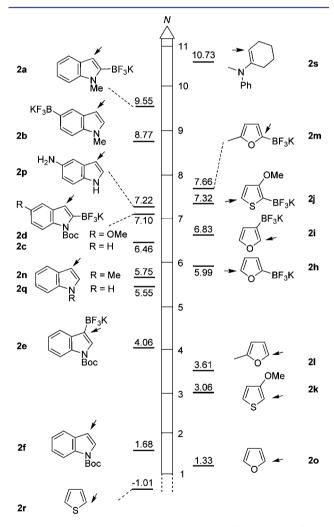


Figure 5. Comparison of the nucleophilicities of heteroaryl trifluoroborates and of related heteroarenes.¹² For *N* parameters of indoles 2n-q, see ref 11d; for the *N*-Boc indole 2f, see Table 2.

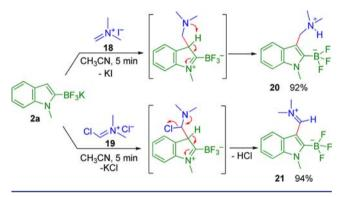
Figure 5 shows that the *N*-Boc group reduces the nucleophilic reactivity of the C-3 position of indole by roughly 4 orders of magnitude (from N = 5.55 for **2q** to N = 1.68 for **2f**), whereas the *N*-methyl group induces only a slight activation of the C-3 position (N = 5.75 for **2n**). The 10⁴-fold activation of the 3-position of indoles by a 2-BF₃K group, which was derived in Scheme 8, is responsible for the fact that **2a** (N = 9.55) has a similar nucleophilicity as moderately active enamines (e.g., **2s** in

Figure 5).¹² From the *N* parameter of the indole **2b** (N = 8.77) one can further derive that a 5-BF₃K substituent activates the 3-position of indole even more than a 5-NH₂ group (N = 7.22 for **2p**) as replacement of NH by NCH₃ has little influence on reactivity (see above).

Figure 5 shows that the strong vicinal-activation of BF_3K raises the nucleophilic reactivities of the furans 2h and 2i above those of the indoles 2n and 2q, which open new possibilities of transition metal-free reactions of such organotrifluoroborates with a variety of electrophiles, some of which shall be discussed below.

Reactions of Heteroaryltrifluoroborates with Iminium lons. As expected from its high N parameter, indolyl trifluoroborate **2a** reacts promptly with the Eschenmoser salt **18** $(E = -6.69)^{11b,e}$ and with the Vilsmeier salt **19** $(E = -5.77)^{11b,e}$ at the C3 position (Scheme 10). No external base

Scheme 10. Reactions of the Potassium Indol-2-yl Trifluoroborate 2a with Eschenmoser Salt 18 and Vilsmeier Salt 19 in MeCN for 5 min at 20 °C



was needed to preserve the trifluoroborate group since intramolecular deprotonation of the Wheland intermediate by the dimethylaminomethyl group is fast during the formation of **20**, and since fast elimination of HCl from the Wheland intermediate generated from **2a** and **19** yields the stable zwitterion **21**.

Both, the ansa-ammonium borate **20** and the iminium borate **21** were characterized by single-crystal X-ray crystallography (Figure 6). Intra- and intermolecular N–H…F hydrogen bonding interactions between the fluorine atoms of the BF₃⁻ group and the ammonium hydrogen led to the formation of dimers with an intermolecular 4-membered ring in the case of **20** (Figure 6a).¹⁶ An intramolecular C10–H…F3 hydrogen bond between a fluorine atom of the BF₃⁻ group and the proton of the iminium moiety and a strong electronic delocalization stabilize the hemicyanine **21** (Figure 6b).¹⁶

The trifluoroborates **20** and **21** are colorless, crystalline, airand water-stable compounds, which are highly soluble in polar solvents and moderately soluble in nonpolar organic solvents as previously reported for related compounds.^{16–18}

Analogous reactions were observed when 5-membered ring heteroaryl-trifluoroborates 2h-j were treated with the iminium salts 18 and 19 (Table 3). Like benzhydrylium ions, the iminium salts 18 and 19 attacked the potassium furyl and thienyl trifluoroborates 2h-j at remote positions of the BF₃K group to yield the zwitterionic ammonium trifluoroborates 23 and 25 and the iminium trifluoroborates 22, 24 and 26 (Table 3).

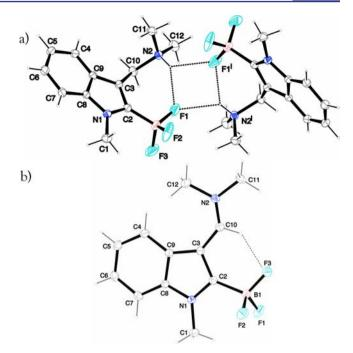
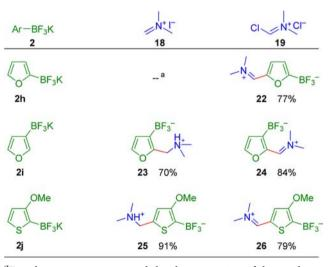


Figure 6. a) ORTEP view of the ammonium-trifluoroborate **20** (symmetry code *i* = -x, *y*, 0.5-z) and, b) ORTEP view of the iminium-trifluoroborate **21**; ellipsoids at the 50% probability level.¹³ Selected interatomic distances (Å) and angles (deg) for **20**: C2–B1 = 1.621, N1–C2 = 1.383, C2–C3 = 1.388, C3–C10 = 1.487, C10–N2 = 1.514, N2…F1 = 2.811, N2…F1^{*i*} = 2.878, C3–C10–N2 = 113.38, C3–C2–B1 = 129.21. For **21**: C2–B1 = 1.645, N1–C2 = 1.352, C2–C3 = 1.421, C3–C10 = 1.416, C10–N2 = 1.304, C3–C10–N2 = 133.19, C3–C2–B1 = 132.92.

Table 3. Products and Yields of the Reactions of Furyl- and Thienyl-trifluoroborates 2h-j with 18 and 19 at 20 °C in MeCN for 1 h



^{*a*}Fast decomposition prevented the characterization of this product.

CONCLUSION

Although the trifluoroborate group raises the nucleophilicity of the carbon directly attached to the boron atom (ipso-activation) by a factor of approximately 10^3-10^4 , the activation of the vicinal or more remote positions of a π -system is even greater. Hence in noncatalyzed reactions of aryl and heteroaryl trifluoroborates, the BF₃K group often directs electrophiles to adjacent or remote

CH positions and because the proton released during electrophilic substitution at a CH position usually causes a subsequent protodeborylation, the entering electrophile is often found at a position different from that of the departing BF₃K group.

When bases are present to trap the released protons, it is even possible to isolate boron containing substitution products. In reactions with iminium ions, the protons are trapped intramolecularly, opening a new straightforward access to bifunctional ammonium and iminium borates, with potential applications in catalysis and molecular recognition.^{16,17} Further synthetic transformations, for example, cross-coupling reactions, with the borate substituent remaining in these products are also feasible.¹⁹ Recent examples of unselective and of remote substitutions of aryl and heteroaryl trifluoroborates and trialkylborates^{6–8} can thus be rationalized.

ASSOCIATED CONTENT

S Supporting Information

Experimental procedures, product characterizations, kinetic experiments, copies of all NMR spectra and crystallographic data. This material is available free of charge via the Internet at http://pubs.acs.org.

AUTHOR INFORMATION

Corresponding Author

Herbert.Mayr@cup.uni-muenchen.de

Notes

The authors declare no competing financial interest.

ACKNOWLEDGMENTS

Support of this work has been provided by the Alexander von Humboldt Foundation (grant for G. B.), the Deutsche Forschungsgemeinschaft (SFB 749) and the Fonds der Chemischen Industrie. We thank Dr. A. R. Ofial and Dr. B. Maji (Munich) for their help during the preparation of the manuscript. Prof. F. Terrier (Versailles, France) and Dr. S. Lakhdar (Caen, France) are acknowledged for helpful discussions.

ABBREVIATIONS

Boc, t-butoxycarbonyl; MeCN, acetonitrile

REFERENCES

(1) For recent reviews on organotrifluoroborates, see: (a) Darses, S.; Genet, J.-P. Chem. Rev. 2008, 108, 288. (b) Molander, G. A.; Ellis, N. Acc. Chem. Res. 2007, 40, 275. (c) Stefani, H. A.; Cella, R.; Vieira, A. S. Tetrahedron 2007, 63, 3623. (d) Darses, S.; Genet, J.-P. Eur. J. Org. Chem. 2003, 4313. For books and general reviews on organoborates, see: (e) Hall, D. G. in Boronic Acids: Preparation and Applications in Organic Synthesis, Medicine and Materials, 2nd ed.; Wiley-VCH: Weinheim, Germany, 2011. (f) Yamamoto, Y. Heterocycles 2012, 85, 799. (g) Bonin, H.; Delacroix, T.; Gras, E. Org. Biomol. Chem. 2011, 9, 4714. (h) Ishikura, M. Heterocycles 2011, 83, 247. (i) Lennox, A. J. J.; Lloyd–Jones, G. C. Isr. J. Chem. 2010, 50, 664. (j) Gillis, E. P.; Burke, M. D. Aldrichimica Acta 2009, 42, 17. (k) Hayashi, T.; Yamasaki, K. Chem. Rev. 2003, 103, 2829. (l) Fagnou, K.; Lautens, M. Chem. Rev. 2003, 103, 169.

(2) (a) Molander, G. A.; Cavalcanti, L. N. J. Org. Chem. 2011, 76, 7195.
(b) Akula, M. R.; Yao, M.-L.; Kabalka, G. W. Tetrahedron Lett. 2010, 51, 1170. (c) Yao, M.-L.; Reddy, M. S.; Yong, L.; Walfish, I.; Blevins, D. W.; Kabalka, G. W. Org. Lett. 2010, 12, 700. (d) Cazorla, C.; Métay, E.; Andrioletti, B.; Lemaire, M. Tetrahedron Lett. 2009, 50, 3936.
(e) Kabalka, G. W.; Mereddy, A. R. Tetrahedron Lett. 2004, 45, 343. For other types of uncatalyzed S_EAr reactions of organoborates with

electrophiles, for example, ipso-nitration and ispo-sulfuration, see: (f) Molander, G. A.; Cavalcanti, L. N. J. Org. Chem. **2012**, 77, 4402. (g) Prakash, G. K. S.; Panja, C.; Mathew, T.; Surampudi, V.; Petasis, N. A.; Olah, G. A. Org. Lett. **2004**, 6, 2205. (h) Kerverdo, S.; Gingras, M. *Tetrahedron Lett.* **2000**, 41, 6053.

(3) Selected recent examples: (a) Wu, H.; Radomkit, S.; O'Brien, J. M.; Hoveyda, A. H. *J. Am. Chem. Soc.* **2012**, *134*, 8277. (b) Pubill– Ulldemolins, C.; Bonet, A.; Bo, C.; Gulyás, H.; Fernández, E. *Chem.*— *Eur. J.* **2012**, *18*, 1121. (c) Lee, K.-S.; Zhugralin, A. R.; Hoveyda, A. H. J. Am. Chem. Soc. **2009**, *131*, 7253.

(4) (a) Candeias, N. R.; Montalbano, F.; Cal, P. M. S. D.; Gois, P. M. P. Chem. Rev. 2010, 110, 6169. (b) Vieira, A. S.; Ferreira, F. P.; Fiorante, P. F.; Guadagnin, R. C.; Stefani, H. A. Tetrahedron 2008, 64, 3306. (c) Chiu, C.-W.; Gabbaï, F. P. J. Am. Chem. Soc. 2006, 128, 14248. (d) Tremblay–Morin, J.-P.; Raeppel, S.; Gaudette, F. Tetrahedron Lett. 2004, 45, 3471. (e) Harwood, L. M.; Currie, G. S.; Drew, M. G. B.; Luke, R. W. A. Chem. Commun. 1996, 1953. For transition-metal free reactions of organoborates with oxonium ions and other cationic electrophiles, see also: (f) Clausen, D. J.; Floreancig, P. E. J. Org. Chem. 2012, 77, 6574. (g) Vo, C.-V. T.; Mitchell, T. A.; Bode, J. W. J. Am. Chem. Soc. 2011, 133, 14082. (h) Larouche–Gauthier, R.; Elford, T. G.; Aggarwal, V. K. J. Am. Chem. Soc. 2011, 133, 16794. (i) Mitchell, T. A.; Bode, J. W. J. Am. Chem. Soc. 2009, 131, 18057.

(5) (a) Kim, J.; Movassaghi, M. J. Am. Chem. Soc. 2011, 133, 14940.
(b) Lee, S.; MacMillan, D. W. C. J. Am. Chem. Soc. 2007, 129, 15438.
(c) Negishi, E.-i.; Abramovitch, A.; Merrill, R. E. J. Chem. Soc. Chem. Comm. 1975, 138.

(6) Examples of not fully ipso-regioselective reactions of arylborates with electrophiles are reported in refs 2a, 5a, 7a-c and 7e-g.

(7) (a) Ishikura, M.; Kato, H. Tetrahedron 2002, 58, 9827. (b) Ishikura, M.; Agata, I.; Katagiri, N. J. Heterocycl. Chem. 1999, 36, 873. (c) Ishikura, M.; Terashima, M. J. Heterocycl. Chem. 1994, 31, 977. (d) Ishikura, M.; Kamada, M.; Oda, I.; Ohta, T.; Terashima, M. J. Heterocycl. Chem. 1987, 24, 377. (e) Negishi, E.-i.; Merrill, R. E.; Abramovitch, A.; Campbell, D. P. Bull. Korean Chem. Soc. 1987, 8, 424. (f) Levy, A. B. Tetrahedron Lett. 1979, 20, 4021. (g) Marinelli, E. R.; Levy, A. B. Tetrahedron Lett. 1975, 16, 4239. (i) Negishi, E.-i.; Merrill, R. E. J. Chem. Soc. Chem. Comm. 1974, 860. (j) Example of remote chlorination reactions of heteroaryl trifluoroborates are also reported in ref 2a.

(8) For electrophilic aromatic substitutions of aryl borates and boronates with retention of the boron group, see: (a) Bartolucci, S.; Bartoccini, F.; Righi, M.; Piersanti, G. Org. Lett. 2012, 14, 600.
(b) Appukkuttan, P.; Dehaen, W.; Van der Eycken, E. Chem.—Eur. J. 2007, 13, 6452. (c) Isaad, J.; El Achari, A. Tetrahedron 2011, 67, 4939.
(d) Olah, G. A.; Piteau, M.; Laali, K.; Rao, C. B.; Farooq, O. J. Org. Chem. 1990, 55, 46. See also ref 7a-d and 7f-i.

(9) For transition-metal-free reactions of aryltrifluoroborates with retention of the BF₃K group, see: (a) Molander, G. A.; Ajayi, K. Org. Lett. **2012**, *14*, 4242. (b) Molander, G. A.; Febo–Ayala, W.; Jean–Gérard, L. Org. Lett. **2009**, *11*, 3830. (c) Molander, G. A.; Cooper, D. J. J. Org. Chem. **2008**, *73*, 3885. (d) Molander, G. A.; Ham, J.; Canturk, B. Org. Lett. **2007**, *9*, 821. (e) Molander, G. A.; Cooper, D. J. J. Org. Chem. **2007**, *72*, 3558. (f) Molander, G. A.; Cooper, D. J. J. Org. Chem. **2007**, *72*, 3558. (f) Molander, G. A.; Ellis, N. M. J. Org. Chem. **2006**, *71*, 7491. (g) Molander, G. A.; Ham, J. Org. Lett. **2006**, *8*, 2767. (h) Molander, G. A.; Petrillo, D. E. J. Am. Chem. Soc. **2006**, *128*, 9634. For a recent synthesis of organotrifluoroborates under non-etching conditions, see: (i) Lennox, A. J. J.; Lloyd–Jones, G. C. Angew. Chem., Int. Ed. **2012**, *51*, 9385.

(10) Berionni, G.; Maji, B.; Knochel, P.; Mayr, H. Chem. Sci. 2012, 3, 878.

(11) (a) Mayr, H.; Ofial, A. R. Pure Appl. Chem. 2005, 77, 1807.
(b) Mayr, H.; Kempf, B.; Ofial, A. R. Acc. Chem. Res. 2003, 36, 66.
(c) Mayr, H.; Bug, T.; Gotta, M. F.; Hering, N.; Irrgang, B.; Janker, B.; Kempf, B.; Loos, R.; Ofial, A. R.; Remennikov, G.; Schimmel, H. J. Am. Chem. Soc. 2001, 123, 9500. (d) Lakhdar, S.; Westermaier, M.; Terrier, F.; Goumont, R.; Boubaker, T.; Ofial, A. R.; Mayr, H. J. Org. Chem. 2006, 71, 9088. (e) Mayr, H.; Ofial, A. R. Tetrahedron Lett. 1997, 38, 3503.

Journal of the American Chemical Society

(12) Database for N, s_N and E parameters and references to original literature: www.cup.uni-muenchen.de/oc/mayr/DBintro.html.

(13) CCDC numbers for compound 3: 874120, for 7: 881210 (only one of the two symmetrically independent molecules is depicted in Figure 2), for **20**: 874121 and for **21**: 912272. These supplementary crystallographic data can be obtained free of charge from The Cambridge Crystallographic Data Centre via www.ccdc.cam.ac.uk/ data_request/cif. For the indole 2e see: (a) Berionni, G.; Mayer, P.; Mayr, H. Acta Crystallogr, Sect. E: Struct. Rep. Online **2012**, 68, m551.

(14) The intramolecular C10–H10…F1–B1 interaction in zwitterions **3**, **8**, **9** and **21** also exists in CD₃CN solution as illustrated by the deshielding of the benzhydryl proton H10 ($\delta > 6.20$ ppm) as compared to the non-borylated compound **4** ($\delta = 5.44$ ppm) and **10** ($\delta = 5.46$ ppm) or to the compound **5** where there is no H10…F interaction ($\delta = 5.47$ ppm). See also: (a) Desiraju, G. R. *Angew. Chem., Int. Ed.* **2011**, *50*, 52. (b) Mayr, H.; Ofial, A. R.; Würthwein, E.-U.; Aust, N. C. J. Am. Chem. Soc. **1997**, *119*, 12727.

(15) (a) Herrlich, M.; Hampel, N.; Mayr, H. Org. Lett. 2001, 3, 1629.
(b) Herrlich, M.; Mayr, H.; Faust, R. Org. Lett. 2001, 3, 1633.

(16) For related zwitterionic ammonium trifluoroborates, see: (a) Batsanov, A. S.; Hérault, D.; Howard, J. A. K.; Patrick, L. G. F.; Probert, M. R.; Whiting, A. Organometallics **2007**, *26*, 2414. (b) Coghlan, S. W.; Giles, R. L.; Howard, J. A. K.; Patrick, L. G. F.; Probert, M. R.; Smith, G. E.; Whiting, A. J. Organomet. Chem. **2005**, *690*, 4784. (c) Bresner, C.; Aldridge, S.; Fallis, I. A.; Jones, C.; Ooi, L.-L. Angew. Chem., Int. Ed. **2005**, *44*, 3606. Also see ref 18.

(17) For potential applications of ammonium and iminium borates in molecular recognition and in catalysis, see: (a) Oishi, S.; Saito, S. *Angew. Chem., Int. Ed.* **2012**, *51*, 5395. (b) Gott, A. L.; Piers, W. E.; Dutton, J. L.; McDonald, R.; Parvez, M. *Organometallics* **2011**, *30*, 4236. (c) Georgiou, I.; Ilyashenko, G.; Whiting, A. *Acc. Chem. Res.* **2009**, *42*, 756. (d) Restorp, P.; Berryman, O. B.; Sather, A. C.; Ajami, D.; Rebek, J. *Chem. Commun.* **2009**, 5692. (e) Sumerin, V.; Schulz, F.; Atsumi, M.; Wang, C.; Nieger, M.; Leskelä, M.; Repo, T.; Pyykkö, P.; Rieger, B. *J. Am. Chem. Soc.* **2008**, *130*, 14117. (f) Zhu, L.; Shabbir, S. H.; Gray, M.; Lynch, V. M.; Sorey, S.; Anslyn, E. V. J. Am. Chem. Soc. **2006**, *128*, 1222.

(18) The hydrolyses and stabilities of organotrifluoroborates have recently been studied: (a) Lennox, A. J. J.; Lloyd–Jones, G. C. J. Am. Chem. Soc. 2012, 134, 7431. (b) Ting, R.; Harwig, C. W.; Lo, J.; Li, Y.; Adam, M. J.; Ruth, T. J.; Perrin, D. M. J. Org. Chem. 2008, 73, 4662.

(19) For recent examples of cross-coupling reactions of alkylammonium trifluoroborates, including their internal salts, see:
(a) Colombel, V.; Presset, M.; Oehlrich, D.; Rombouts, F.; Molander, G. A. Org. Lett. 2012, 14, 1680. (b) Fleury-Brégeot, N.; Raushel, J.; Sandrock, D. L.; Dreher, S. D.; Molander, G. A. Chem.—Eur. J. 2012, 18, 9564. (c) Molander, G. A.; Beaumard, F. Org. Lett. 2011, 13, 1242. (d) Raushel, J.; Sandrock, D. L.; Josyula, K. V.; Pakyz, D.; Molander, G. A. J. Org. Chem. 2011, 76, 2762. (e) Luisi, R.; Giovine, A.; Florio, S. Chem.—Eur. J. 2010, 16, 2683. (f) Molander, G. A.; Cooper, D. J. J. Org. Chem. 2008, 73, 3885. (g) Batey, R. A.; Quach, T. D. Tetrahedron Lett. 2001, 42, 9099.